Technical Data Sheet



ER2162 Epoxy Resin

ER2162 is a two-part, flame retardant epoxy resin with excellent solvent resistance. The rigid and inert nature of this encapsulant makes it ideal for the protection of electrical/electronic units with frequent or complete immersion in such solvents as diesel fuel, leaded and unleaded petrol, water and cellulose thinners.

- Provides protection in harsh chemical environments; ideal for applications requiring fuel resistance
- Tough resin with high hardness; offers protection from vibrations and physical shock
- Excellent electrical properties; offers protection in a wide range of conditions
- Does not contain abrasive fillers; low wear on dispensing machinery

Approvals RoHS-2 Compliant (2011/65/EU): Yes

Typical Properties

. y produit reportio		
Liquid Properties:	Base Material	Ероху
	Density Part A - Resin (g/ml)	1.77
	Density Part B - Hardener (g/ml)	1.03
	Viscosity Part A (mPa s @ 23°C)	30500
	Viscosity Part B (mPa s @ 23°C)	360
	Mix Ratio (Weight)	13.67 : 1
	Mix Ratio (Volume)	7.93 : 1
	Usable Life (20°C)	35 minutes
	Gel Time (23°C)	40 minutes
	Cure Time (25°C)	24 hours
	Cure Time (60 °C)	4 hours
	Cure Time (100 °C)	1 hour
	Colour Part A - Resin	Black
	Colour Part B - Hardener	Amber
	0. 0. 11.1	D 0 1111 AL 4500 D 1 0

Storage Conditions Dry Conditions: Above 15°C, Below 30°C

Shelf Life 24 Months

Copyright Electrolube 2013

All information is given in good faith but without warranty. Properties are given as a guide only and should not be taken as a specification.

Electrolube cannot be held responsible for the performance of its products within any application determined by the customer, who must satisfy themselves as to the suitability of the product.



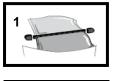


Cured System:	Cured Density (g/ml) Temperature Range (°C)	1.69 -40 to +120
	Max Temperature Range (Short Term (°C)/30 Mins) (Application and Geometry Dependent)	+140
	Dielectric Strength (kV/mm)	10
	Volume Resistivity (ohm-cm)	10 ¹⁵
	Shore Hardness	>D80
	Colour (Mixed System)	Black
	Flame Retardancy	Yes
	Tensile Strength (MPa)	70
	Compressive Strength (MPa)	90
	Coefficient of Expansion (ppm/°C)	40
	Deflection Temperature (°C)	95
	Loss Tangent @ 50 Hz	0.04 @ 25°C
	Permittivity @ 50 Hz	4.0 @ 25°C

Mixing Procedures

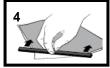
Resin Packs

When in Resin pack form, the resin and hardener are mixed by removing the clip and moving the contents around inside the pack until thoroughly mixed. To remove the clip, remove both end caps, grip each end of the pack and pull apart gently. By using the removed clip, take special care to push unmixed material from the corners of the pack. Mixing normally takes from two to four minutes depending on the skill of the operator and the size of the pack. Both the resin and hardener are evacuated prior to packing so the system is ready for use immediately after mixing. The corner may be cut from the pack so that it may be used as a simple dispenser.

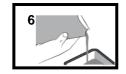












Copyright Electrolube 2013

All information is given in good faith but without warranty. Properties are given as a guide only and should not be taken as a specification.

Electrolube cannot be held responsible for the performance of its products within any application determined by the customer, who must satisfy themselves as to the suitability of the product.

Ashby Park, Coalfield Way, Ashby de la Zouch, Leicestershire LE65 1JR T +44 (0)1530 419 600 F +44 (0)1530 416 640 BS EN ISO 9001:2008 Certificate No. FM 32082





Bulk Mixing

When mixing, care must be taken to avoid the introduction of excessive amounts of air. Automatic mixing equipment is available which will not only mix both the resin and hardener accurately in the correct ratio but do this without introducing air. Containers of Part A (Resin) and Part B (Hardener) should be kept sealed at all times when not in use to prevent the ingress of moisture. Bulk material must be thoroughly mixed before use. Incomplete mixing will result in erratic or partial curing.

General

Sedimentation of the resin has been minimised by careful attention to the formulation. However, any sediment which may have occurred over long periods of time must be dispersed before removing any material from the container. This dispersion can be carried out (if necessary) by stirring with a broad bladed spatula or gently rolling the can. Take care not to introduce excessive amounts of air during this operation or it may be necessary to re-evacuate the resin. Sedimentation will be accelerated by storage at high temperatures. Sedimentation found in resin packs forms no problem since the sediment is re-mixed when the pack is used.

Additional Information

Cleaning: It is far easier for machines & containers to be cleaned before the resin has been allowed

to cure. Electrolube's RRS is suitable for cleaning machines and containers and cured

resin may be slowly softened and removed by soaking in our RRS.

Curing: Do not heat cure large volumes immediately. Allow these to gel at room temperature and

post-cure at high temperature if required (refer to liquid properties for details). Small

volumes (250ml) may be heat cured immediately.

Storage: When storing under very cold conditions, the hardener may crystallise. If this occurs,

simply warm (40°C) the container gently until all crystals have re-melted.

Health & Safety: Always refer to the Health & Safety data sheet before use. These can be downloaded

from www.electrolube.com

Revision 1: Oct 2013